DIESEL PRO® 245

PRODUCT DATA SHEET

The DIESEL PRO® 245 is an all-in-one fuel filter, water separator, and fuel pre-heater for medium duty diesel engines with flow rates up to 60 gallons per hour.

With an optional pre-heater or overnight heater and water-in-fuel sensor, the Diesel Pro® 245 will keep the engine running in any weather conditions. Three layer filtration provides enhanced water separation capabilities.

Seeing is Believing® functionality and the clear cover on top provides enhanced fuel system troubleshooting and a clear indication of when to change the fuel filter.

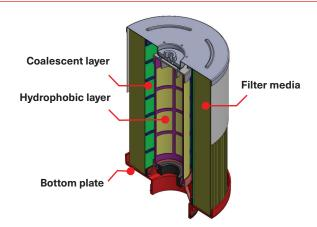
Applications


· Diesel engines with flow rates up to 60 gph

Options

- · Base model: unheated
- · Heating options:
 - 12VDC Pre-heater: uses ignition switch to heat fuel prior to running the engine
 - 120VAC Overnight heater: prevents gelling while parked overnight
- · Water-In-Fuel (WIF) sensor

Filter Technology





Benefits

- Seeing is Believing® see when NOT to change your filter
- · Protects diesel engines from contaminants
- Reduces maintenance downtime
- · Visual troubleshooting
- · Environmentally friendly filter change
- · Simple filter priming for easier starts
- · Biodiesel up to B20 compatible



DAVCO Technology, LLC

1600 Woodland Drive, Saline, MI 48176-1629

800-328-2611

customerservice @davco.com

www.davco.com

DIESEL PRO® 245

Specifications

Height, overall	13.37 in. (339.5 mm)	
Depth, overall	5.84 in. (148.3 mm)	
Width, maximum	6.2 in. (158 mm)	
Weight, dry	7.7-8.5 lbs.	
Filter service clearance, minimum	3.5 in. (88.9 mm)	
Fuel flow, maximum	60 gph	
Electric pre-heater	12VDC 195W or 12VDC 155W	
Overnight heater	120VAC, 75 W, .65 A	

Replacement filters:

- · Fleetguard part number: FS20081
- · Detroit Diesel part number: A0000904851

Filtration Performance

Micron	10
Coarse water removal (%)	>98%
Emulsified water removal (%)	>93%
Dirt holding capacity (grams)	104

Port Interface

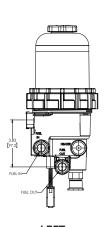
Fuel-in	%"-18 NPTF or ½"-14 NPTF
Fuel-out	%"-18 NPTF or ½"-14 NPTF

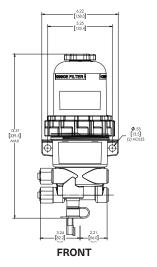
5.25

.531

Dimensions

Dimensions are in inches [millimeters]





Mounting hole distance:

Mounting hole openings:



[133.4] [13.5]

RIGHT воттом

Seeing is Believing®



When new, the fuel level in the filter will be very low with minimal restriction. As the filter is used, contaminants collect on the filter from the bottom up. Fuel rises on the filter indicating remaining filter life.



Fuel level increases in clear cover. As contaminants collect on the filter, the fuel rises to a non-contaminated section of the filter, providing optimal filtration while maintaining lowest restriction.



Fuel level at filter wrap level. Even though the fuel level is now more than half of the filter element, the fuel is still flowing through clean media at minimal restriction levels. The filter still has significant life remaining.



The filter element is now completely covered by fuel. At this point, all of the media's surface area is utilized. Restriction is increasing and the filter element should be changed at the next scheduled maintenance interval.